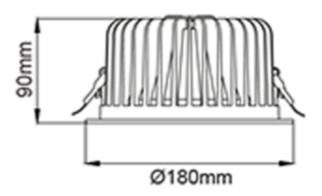


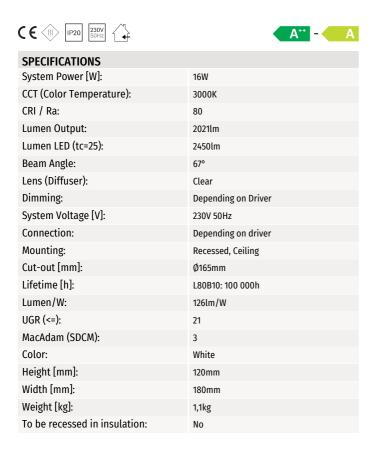


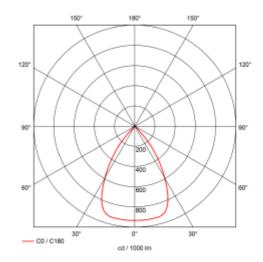
Leila C Midi











Leila C Midi is a highly efficient downlight with 126 lm/W. With wide beam angle and rotationally symmetric light distribution, it's suitable for all place that requires high lumen output. Can be delivered with on / off, phasecut or DALI2 driver. See accessories for suitable driver.