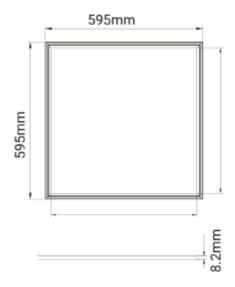
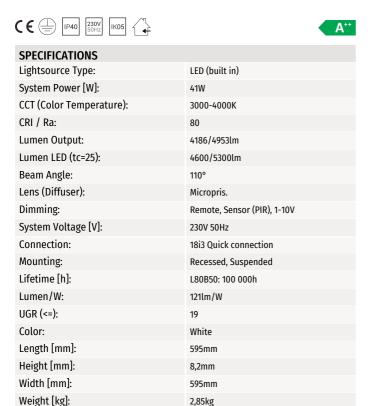


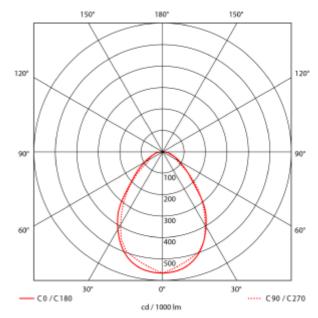


Panel









Panel LED is a light fixture for interior use with built-in PIR-sensor and daylight harvesting. It is constructed for fitting in to suspended ceilings. Panel LEDs can be installed as a pendant or mounted on ceiling surfaces. The Panel LED has an micro prismatic diffusor and a CCT-switch to select between 3000K and 4000K.

Factory settings are on for 10 min, then 20%-level for 30 min. After any motion, the sensor will be on for another 10 min. The settings can be changed by DIP-switch or or a remote control. To use daylight harvesting, remote control must be used (optional).

Driver is included, preset to 1050mA, but can be adjusted to 600mA by DIP-switch in 50mA steps. Can't be delivered with DALI.